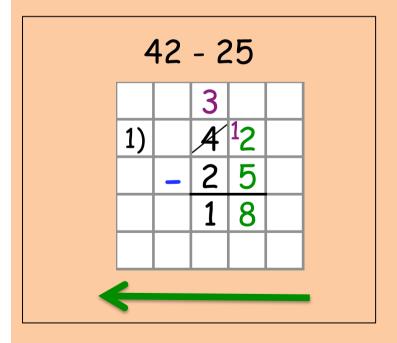
Start on the right-hand side

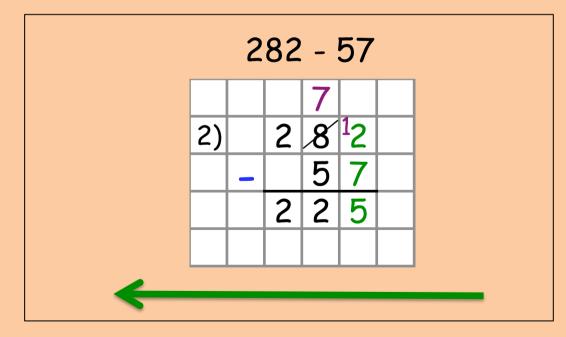
Put only 1 number in a square

Write the -

Put units under units and tens under tens


Write the 1 that you take and the new number






Column subtraction - borrowing

	5	
	16	¹ 1
-	1	8
	4	3




Column subtraction - borrowing

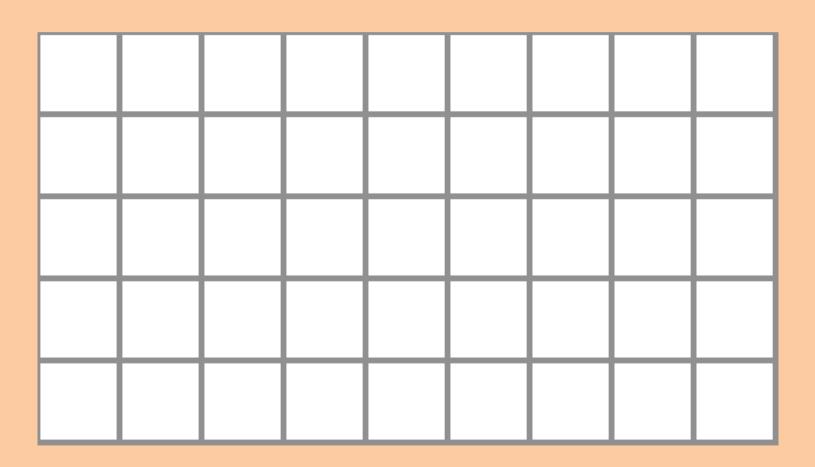
	3	
	A	¹ 5
_	3	6
		9

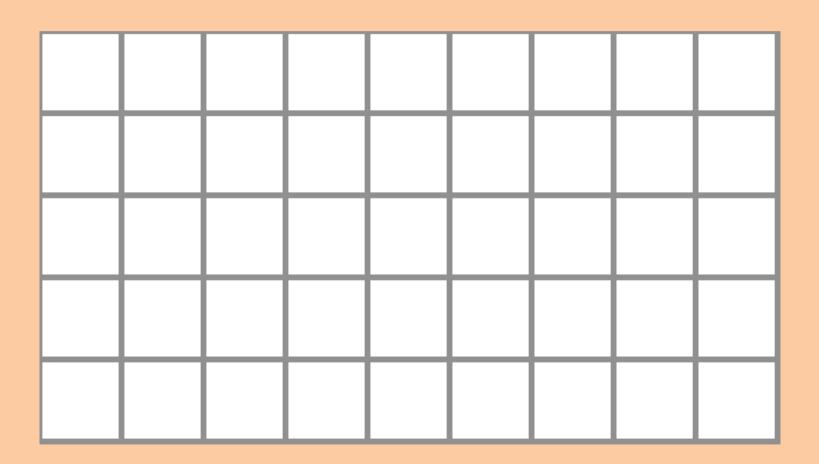


Column subtraction - borrowing


	4	
	5	¹ 2
_	2	5
	2	7



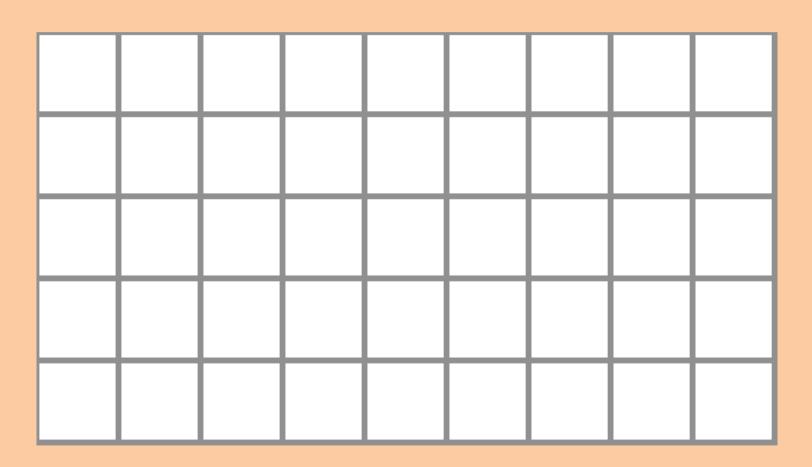




8.2 - 2.6



6.34 - 1.9



Start on the right-hand side

Put only 1 number in a square

Write the -

Put units under units and tens under tens

Write the 1 that you take and the new number

